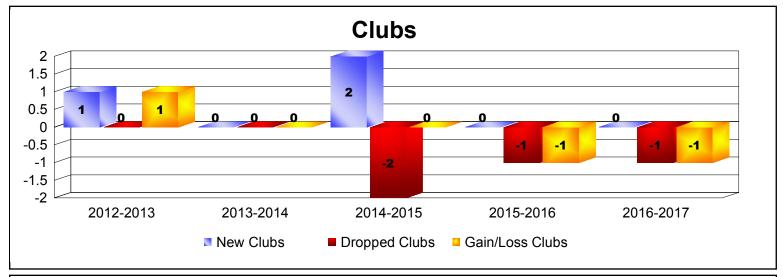
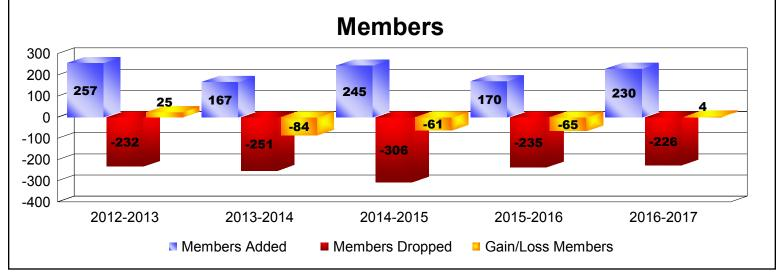
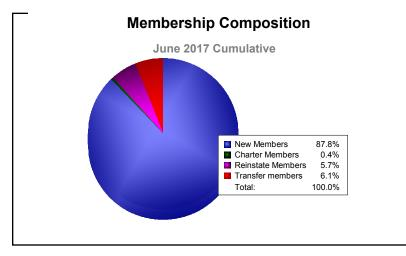
District 17 A

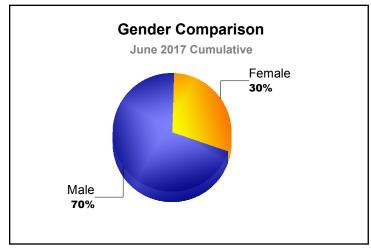
As of June 2017 Cumulative

Year	New Clubs	Dropped Clubs	Gain/ Loss Clubs	New Members	Charter Members	Reinstate Members	Transfer Members	Total Member Added	Total Members Dropped	Gain/ Loss Members
2012-2013	1	0	1	197	25	14	21	257	-232	25
2013-2014	0	0	0	161	2	2	2	167	-251	-84
2014-2015	2	-2	0	168	57	8	12	245	-306	-61
2015-2016	0	-1	-1	155	1	6	8	170	-235	-65
2016-2017	0	-1	-1	202	1	13	14	230	-226	4
Average	1	-1	0	177	17	9	11	214	-250	-36









MBR0065 Page 1 of 1 7/21/2017 12:51:37PM